

# Woltman Silver Turbo Model WSTsb (Bayonet) - Water Meter

The Woltman Silver Turbo - WSTsb implements advanced methods and technologies in order to present a top of the line product.



#### **Applications**

Water supply networks, agricultural applications and industrial use

### Available Sizes

2" - 12" (50mm - 300mm)

#### **Standards**

- MID 2014/32/EU (based on OIML R49:2013 and ISO 4064:2014)
- WRAS
- AS4020- AWQC
- NMI M-10
- AS4747
- NSF372, NSF61

#### **Special Features**

#### The Woltman Silver Turbo (WSTsb) offers the following:

- The WSTsb has wide measuring rate that enables to serve in broaden applications and in extreme situations (low flows and high flows)
- No sensitivity to working conditions like vibrations
- No sensitivity to humidity conditions (even if dry chamber is full of water)
- The measuring unit is in a separate kit, which enable easy replacement if necessary
- Resistance Bearings and materials used in the WSTsb have been proved to ensure long life expectancy
- Magnetic Coupling The WSTsb has a unique measuring unit, in which only one moving element is in contact with water, has repelling magnets installed in the impeller and the transmitting gear
- Compatibility The WSTsb is also available with EV, EF, Dialog 3G, Electronical Register (ER), Optical Encoder.



WSTSB type dial

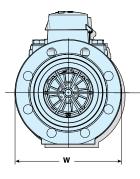
#### **Technical Specifications**

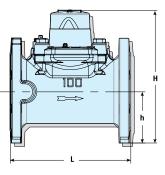
Maximum Working Pressure	Standard - 16 bar				
Maximum Liquid	50°C				
Temperature					
Body	Cast iron, polyester coated				
Connection	Flanges according to ISO, BS 10, ANSI 150				
Register	IP68				

# Woltman Silver Turbo Model WSTsb (Bayonet) - Water Meter

### **Dimensions**

Model			WST sb							
Nominal size	(mm)	50	65	80	100	150	200	250	300	
Nominal Size	(inch)	2	2 1/2	3	4	6	8	10	12	
L – Length (mm)		200	200	230	250	300	350	450	500	
<b>W – Width</b> (mm)		165	185	200	220	285	340	405	489	
H – Height (mm)		239	254	259	275	344	377	463	505	
h – Height (mm)		70	84	90	106	130	158	258	330	
Weight (kg)		12	15	15.5	19	35	47	75	95	

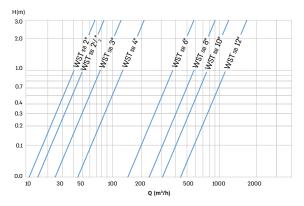




## Performance data

Model WSTsb Nominal size		Q4 Maximum Flowrate (m <sup>3</sup> /h)	<b>Q3</b> Nominal Flowrate (m <sup>3</sup> /h)	Q2 Transitional Flowrate (m <sup>3</sup> /h)	<b>Q1</b> Minimum Flowrate (m <sup>3</sup> /h)	Starting Flow (m <sup>3</sup> /h)	Maximum register capacity (m <sup>3</sup> )	R Value	Smallest readable unit (liter)	"Accuracy between Q4 & Q2"	"Accuracy between Q2 & Q1"
(mm)	(inch)	(1171)	(	(	(,)		()		((((0)))		
50	2	78.75	63	1.01	0.63	0.15	10 <sup>6</sup>	100	0.5		±5%
65	2 1/2	78.75	63	1.01	0.63	0.15	10 <sup>6</sup>	100	0.5		
80	3	125	100	1.6	1	0.25	10 <sup>6</sup>	100	0.5		
100	4	200	160	2.56	1.6	0.3	10 <sup>7</sup> /10 <sup>6</sup>	100	5	±2%	
150	6	312.5	250	4	2.5	0.8	10 <sup>7</sup> /10 <sup>6</sup>	100	5	±2%	
200	8	787.5	630	20.16	12.6	2	10 <sup>8</sup>	50	50		
250	10	1250	1000	32	20	3	10 <sup>8</sup>	50	50		
300	12	1250	1000	32	20	4	10 <sup>8</sup>	50	50		

#### **Head Loss Curve**



## **Installation Requirements**

- The meter must be installed in horizontal position dial face up.
- The meter shall be full of water while operating.
- Prior to installation of a meter, the pipeline shall be thoroughly flushed.
- Requirements for straight pipe section: U5/ D3.
- In case of an existing valve in the pipe line, it is recommended to install the meter before the valve. (U5/D3)



